

REF: IOC/BGR/ENV/MSQ/MoEF&CC/2019-20/02 Date: 20.06.2020

The Chief Conservator of Forests
Regional Office, North East Region
Ministry of Environment & Forests & Climate Change
Law-U-SIB, Lumbatngen, Near M.T.C. Workshop,
Shillong – 793021

Subject: Half yearly Report for the period of 1<sup>st</sup> October, 2019 to 31<sup>st</sup> March, 2020 for MS Quality Improvement Project

Dear Sir,

With reference to above, we are enclosing the Six Monthly Report for the period of 1<sup>st</sup> October, 2019 to 31<sup>st</sup> March, 2020 for your kind perusal. The reports are being sent as per EIA Rules, 2006 on the "Environmental Clearances" issued by MoEF&CC to Bongaigaon Refinery, (BGR) for "MS Quality Improvement Project".

Thanking you,

Yours faithfully,

(A.Basumatary) DGM (HSE)

#### Copy to:

- 1. Member Secretary, Pollution Control Board, Assam Bamunimaidam, Guwahati 781 021
- Zonal Officer, Central Pollution Control Board Eastern Zonal Office, 'TUM-SIR', Lower Motinagar, Near Fire Brigade H.Q., Shillong – 793014

## Half yearly Report for MS Quality Improvement Project

(1<sup>st</sup> October, 2019 to 31<sup>st</sup> March, 2020)



Submitted by:

Indian Oil Corporation Limited
Bongaigaon Refinery

P.O: Dhaligaon District: Chirang. Assam

#### Compliance Status w.r.t. Env. Clearance of MS Quality Improvement Project

Six Monthly Status Report for the period (1<sup>st</sup> October, 2019 to 31<sup>st</sup> March, 2020)

Environmental Clearance for "MS Quality Improvement Project (Light Naphtha Isomerisation using existing Xylene Isomerisation unit)" at Dhaligaon, Chirang, Assam by M/s Bongaigaon Refinery & Petrochemicals Ltd. vide MoEF letter No. J.11011/1171/2007-IA-II (I) dated 5/02/2008.

#### Project was commissioned in September, 2011

#### **INDEX:**

SI. No	Conditions	Status		
1.	General conditions and Compliance status of MS Quality improvement Project.	Annexure- A		
2.	Six monthly Stack Monitoring/ Air Quality Data	Furnished in Appendix-A1		
3.	Six monthly effluent discharged Quality	Furnished in Appendix-A2		
4.	Tree Plantation Data	Furnished in Appendix-A3		
5.	Additional Information	Furnished in Appendix-A4		
6.	Fugitive Emission Data	Furnished in Appendix-A5		
7.	Annual return of hazardous waste	Furnished in Appendix-A6(a)		
8.	Authorization from PCBA under Hazardous and Other Waste (Management and Transboundary Movement) Rules 2016	Furnished in Appendix-A6(b)		
9.	Details of Waste water treatment and disposal system	Furnished in Appendix-A7		
10.	Quarterly Noise Survey Report.	Furnished in Appendix-A8		
11.	Status of Rainwater Harvesting	Furnished in Appendix-A9		
12.	Screen Shot of IOCL Website upload of report	Furnished in Appendix-A10		
13.	Organ gram of HSE Department	Furnished in Appendix-A11		
14.	Gazette Notification of BGR Quality Control laboratory (QC Lab) approval under Environment (Protection) Act	Furnished in Appendix-A12		
15.	Employees Occupational Heath Check up Status	Furnished in Appendix-A13		
16.	Flare system.	Furnished in Appendix-A14		

#### Annexure- A

SI No	Specific Conditions	Compliance Status		
	The company shall comply with new	Complied.		
i	standards/norms that are being proposed by the CPCB for petrochemical plants and refineries.	Basic Design Engineering Package / Process Package have been prepared in line with the revised standards / norms for Oil Refinery and implemented in the project.		
ii	The company shall comply with all the stipulations of environmental clearance issued vide File No. – 11011/375/2006-IA.II (I) dated 22 <sup>nd</sup> March, 2007.	BGR had advertised "Public Notice" in three local news papers that are widely circulated in the region namely "The Assam Tribune" English daily, "Asomiya Pratidin" an Assamese daily & "Sanseyari Bodosa" a Bodo daily on 26 <sup>th</sup> February, 2008.		
	The process emissions (SO2, NOx, HC, VOCs	Complied.		
	and Benzene) from various units shall conform to the standards prescribed by the Assam State Pollution Control Board from time to time. At no time, the emission levels shall go beyond the stipulated standards. In the event of failure of	Detailed Engineering for the project was carried out considering the revised standards / norms for Oil Refinery and conditions /guidelines issued by SPCB.		
iii	pollution control system(s) adopted by the unit, the unit shall be immediately put out of operation and shall not be restarted until the desired	Environment Monitoring and control facilities are installed to achieve the stipulated standards.		
	efficiency has been achieved.	Emission and ambient air (VOC) data attached as <b>Appendix-A1</b> .		
		HC Fugitive data in Appendix-A5.		
	The improvement project shall be through the	Complied.		
iv	retrofitting of existing Xylene fractionation, Isomerisation and Parex units and within the existing land.			
	Quarterly monitoring of fugitive emissions shall	Complied.		
V	be carried out as per the guidelines of CPCB by fugitive emission detectors (GMI Leak Surveyor) and reports shall be submitted to the Ministry's	Quarterly monitoring of fugitive emissions is carried out.		
v	regional office at Shillong.	Quarterly reports for the period of 1 <sup>st</sup> October, 2019 to 31 <sup>st</sup> March, 2020 are attached as Appendix-A5.		
	For control of fugitive emission all unsaturated	Complied.		
Vi	hydro carbon will be routed to the flare system and the flare system shall be designed for smoke less burning.	Taken care during implementation of the project.		
	The company shall strictly follow all the	Complied.		
vii	recommendation mentioned in the charter on corporate responsibility for environmental protection (CREP)	The company followed all the recommendation mentioned in the charter on Corporate Responsibility for Environmental Protection (CREP) prior to coming of the Revised Standards applicable to refinery for Environment Protection.		
	Occupational health surveillance of worker shall	Complied.		
viii	be done on a regular basis and records maintained as per the Factory Act.	The reports for the period of 1 <sup>st</sup> April, 2019 to 31 <sup>st</sup> March, 2020 are attached as Appendix-A13.		

SI. No.	Specific Conditions	Compliance Status	
	Greenbelt shall be developed to mitigate the effect of fugitive emission all around the plant in a	Greenbelt is already existed. More than 33% of plant area is having green cover.	
	minimum 30% plant area in consultation with DFO as per CPCB guidelines.	Tree Census has been carried out through DFO Chirang District in 2013 where 84545 Nos. of grown up trees were enumerated.	
ix		In the financial year 2018-19, BGR has planted 30062 nos. of trees in and around the complex.	
		In current financial year, till Sept'19 BGR has planted 14340 nos. of tree sapling.	
	The Company shall make the suitable	Complied.	
x	arrangement for disposal of catalyst waste and alumina balls. The report of waste disposal shall be submitted to Ministry's Regional Office at Shillong.	Places refer Annandix-A6(a)	
	The Company shall take necessary measures to	Complied.	
xi	prevent fire hazards, containing oil spill and soil remediation as needed. At place of ground flaring, the overhead flaring stack with knockout drums shall be installed to minimize gaseous emissions during flaring.	Necessary measures are in place to prevent fire hazards, containment of oil spill.	
	To prevent fire and explosion at Oil and Gas	Complied.	
xii	facility, potential ignition sources should be kept to a minimum and adequate separation distance between potential ignition sources and flammable material shall be in place.	OISD Guidelines	

#### **B. General Conditions:**

S. No.	General Conditions	Compliance status
i	The project authorities must strictly adhere to the stipulations made by the concerned State Pollution Control Board (SPCB) and	Complied.  Taken care during implementation of the project.
	the State Government and any other statuary body.	
ii	No further expansion or modification in the project shall be carried without prior approval of the Ministry of Environment and Forests. In case of deviations or alternations in the project proposal from those submitted	Complied.  EC was granted by MoEF&CC to BGR for IndMax & BS-VI projects vide letter F. no.J11011/48/2016-IA-II (I), Dated 19 <sup>th</sup> Apr'2017.
	to the Ministry for clearance, a fresh reference shall be made to the Ministry.	The project aims to enhance expansion of Crude processing from 2.35 to 2.7 MMTP, other associated projects, e.g. DHDT capacity from 1.2 to 1.8 MMTP, HGU from 25 KTPA to 30 KTPA, CRU-MSQ revamp and SDS(SRU) unit.

SL.	General Conditions	Compliance status
No.		-
iii	At no time, the emissions should go beyond the prescribed standards. In the event of failure of any pollution control system, the respective well site should be immediately put out of operation and should not be restarted until the desired efficiency has been achieved. Provision of adequate height of stack attached to DG sets & flare	Complied.  Taken care during implementation of the project. Emission data for the period of 1 <sup>st</sup> October, 2019 to 31 <sup>st</sup> March, 2020 are attached as  Appendix - A1.  No DG set was installed for the project.
iv	is to be done.  Wastewater shall be properly collected and	Complied.
IV	treated so as to conform to the standards prescribed under EP Act & Rules and mentioned in the Consents provided by the	Waste water treatment and disposal system is designed to conform to this norm.
	relevant SPCB.	Detail of Waste water treatment and disposal system is attached as <b>Appendix-A7</b> .
		Treated Effluent and discharge water quality from refinery is attached as <b>Appendix-A2</b> .
V	The overall noise levels in and around the premises shall be limited within the	Complied.
	prescribed standards (75 dBA) by providing	Taken care during implementation of the project.
	noise control measures including acoustic hoods, silencers, enclosures etc. on all sources of noise generation. The ambient noise levels should conform to the	Quarterly Noise Survey is being carried out regularly.
	standards prescribed under EPA Rules, 1989 viz. 75 dBA (day time) and 70 dBA (night time).	Quarterly Reports for the period of 1 <sup>st</sup> October, 2019 to 31 <sup>st</sup> March, 2020 are attached as Appendix-A8.
Vİ	The project authorities must strictly comply with the provisions made in Manufacture, Storage and Import of Hazardous Chemicals Rules 1989 as amended in 2008 for handling of hazardous chemicals etc. Necessary approvals from Chief Controller of Explosives must be obtained before commission of the expansion project, if required. Requisite On-site and Off-site Disaster Management Plans will be prepared and implemented.	Complied.
vii	Disposal of hazardous wastes shall be as	Complied.
	per the Hazardous Wastes (Management and Handling) Rules, 2008. Authorization from the State Pollution Control Board must be obtained for collections / treatment/storage/ disposal of hazardous	Authorization under Hazardous and Other Waste (Management, and Transboundary Movement) Rules 2016 obtained from PCBA and valid up to 5 <sup>th</sup> August, 2022.
	wastes.	Copy attached as Appendix-A6(b).
viii	The project authorities will provide adequate	Complied.
	funds as non-recurring and recurring expenditure to implement the conditions stipulated by the Ministry of Environment	Sufficient fund is being made available at the time of implementation and operational phase of the project.
	and Forests as well as the State Government along with the implementation schedule for all the conditions stipulated herein. The funds so provided should not be diverted for any other purposes.	Expenditure for the financial year 2018-19 was Rs.1066.6 Lacks and in the financial year 2019-20 was Rs. 503.84 Lacks

Sr.	0 10 10	0 11 11
No.	General Conditions	Compliance status
ix	The company shall develop rain water harvesting structures to harvest the runoff water for recharge of ground water.	Complied.  19 nos. of Rainwater Harvesting Projects has been implemented covering roof area of 17207 SQM and surface area of 32900 SQM, having potential rainwater harvesting volume of 142780 M <sup>3</sup> .
		The harvested rainwater for ground water recharge is through recharge pits and recharge trench on the basis of technical details and guidelines from Central Ground Water Board, North Eastern Region, and Guwahati.
		Details attached as Appendix-A9.
х	The stipulated conditions will be monitored by the concerned Regional Office of this Ministry /Central Pollution Control Board/State Pollution Control Board. A six monthly compliance report and the monitored data should be submitted to them regularly. It will also be displayed on the Website of the Company.	Complied.
xi	The Project Proponent should inform the public that the project has been accorded environmental clearance by the Ministry and copies of the clearance letter are available with the State Pollution Control Board/ Committee and may also be seen at Website of the Ministry of Environment & Forests at http://www.envfor.nic.in. This should be advertised within seven days from the date of issue of the clearance letter at least in two local newspapers that are widely circulated in the region of which one shall be in the vernacular language of the locality concerned and a copy of the same should be forwarded to the concerned Regional office of this Ministry.	Complied.  BGR had advertised "Public Notice" in three local news papers that are widely circulated in the region namely "The Assam Tribune" English daily, "Asomiya Pratidin" an Assamese daily & "Sanseyari Bodosa" a Bodo daily on 26th February, 2008.  The information is already submitted to statutory agencies.
xii	A separate environment management cell with full fledged laboratory facilities to carry out various management and monitoring functions shall be set up under the control of a Senior Executive.	Complied.  BGR is having a separate environmental management cell of HSE department and fully fledged laboratory to carry-out environment management and monitoring functions.  Organogram of HSE Department is attached as Appendix-A11.
		BGR Environment Laboratory is accredited by NABL and recognized by <b>CPCB</b> as under Section 12&13 of Environment (Protection) Act 1986 and notified in the Govt. of India Gazette no. 439 dated November 4, 2018 vide notification number Legal 42(3)/ 87 dated 3 <sup>rd</sup> October 2018. ( <b>Copy attached as Appendix-A12</b> )
xiii	The project authorities shall inform the Regional Office as well as the Ministry, the date of financial closure and final approval of the project by the concerned authorities and the date of start of the project	Complied.  Last capitalization date was 08/01/2015.

## APPENDIX -A1 STACK MONITORING DATA: (1<sup>st</sup> October, 2019 to 31<sup>st</sup> March, 2020) A. SO<sub>2</sub> Emission (mg/Nm<sup>3</sup>):

01	<b>5</b>	Observed value			
Stacks	Emission Std.	Min	Avg.	Max	
CDU-I		18	121	328	
CDU-II		14	21	21	
DCU-I		1.1	114	188	
DCU-II		1.1	29	103	
СРР	1700	18	57	329	
Reformer		4.8	16	114	
HO-1		0.8	19	97	
HO-2	ш	Shut Down			
Isomerisation	For For F	2.0	10	39	
DHDT		8.4	14	115	
HGU		7.1	12	20	
SRU		10	51	131	
GTG		3.1	11	20	

#### NO<sub>X</sub> Emission (mg/Nm³)

Stacks	Fusinaiau Otal		Observed value	ıe	
	Emission Std.	Min	Avg.	Max	
CDU-I		81	85	86	
CDU-II		4.8	4.9	5.3	
DCU-I		0.6	56	70	
DCU-II		29	48	115	
СРР	350	51	68	84	
Reformer		10	31	56	
HO-1		11	113	228	
HO-2	O. D.	Shut Down			
Isomerisation	<u> </u>	2.7	65	91	
DHDT		27	30	46	
HGU	1	1.0	7.8	92	
SRU	7	No Analyser			
GTG		33	36	36	

#### C. PM Emission (mg/Nm<sup>3</sup>)

Stacks	Funitarian Otal	Observed value			
	Emission Std.	Min	Avg.	Max	
CDU-I		0.32	1.1	2.3	
CDU-II		1.8	1.9	1.9	
DCU-I		2.3	2.3	2.4	
DCU-II		0.35	0.7	1.8	
СРР		0.34	0.8	1.4	
Reformer	100	0.17	1.1	2.3	
HO-1	"=	1.0	2.8	31.3	
HO-2	п. ш	Shut Down			
Isomerisation	For F	0.31	1.2	5.4	
DHDT	[	1.3	1.4	2.2	
HGU		6.5	6.7	7.2	
SRU		6.0	8.3	9.9	
GTG		1.1	13.7	21.8	

## STACK MONITORING DATA: (1st October, 2019 to 31st March, 2020)

## D. CO Emission (mg/Nm³)

_	Emission	Observed value			
Stacks	Std.	Min	Avg.	Max	
CDU-I		11.2	17.3	28.9	
CDU-II		13.7	29.1	51.5	
DCU-I		4.0	24.1	411.1	
DCU-II		1.5	10.4	33.9	
СРР		1.2	23.9	77.5	
Reformer	= 200	1.7	20.4	44.9	
HO-1	0. 0. 0. 0. 0. 0. 0. 0. 0. 0. 0. 0. 0. 0	1.8	32.0	117.5	
HO-2	For F	Shut Down			
ISOMERISATION		1.0	15.9	32.9	
DHDT		10.2	10.4	10.5	
HGU		4.9	5.4	6.2	
SRU		1.4	1.5	1.5	
GTG		9.4	20.5	28.5	

## E. Ni + V Emission (mg/Nm³):

	Emission	Observed value			
Stacks	Std.	Min	Avg.	Max	
CDU-I		BDL	BDL	BDL	
CDU-II		BDL	BDL	BDL	
DCU-I		BDL	BDL	BDL	
DCU-II	. = 5	BDL	BDL	BDL	
СРР		BDL	BDL	BDL	
Reformer		BDL	BDL	BDL	
HO-1/2	For F.O.	BDL	BDL	BDL	
ISOMERISATION	Ľ	BDL	BDL	BDL	
DHDT		BDL	BDL	BDL	
HGU		BDL	BDL	BDL	
SRU		BDL	BDL	BDL	
GTG		BDL	BDL	BDL	

#### AMBIENT AIR QUALITY AROUND BGR COMPLEX

(Average of monthly sample Schedule - VII)

(1<sup>st</sup> October, 2019 to 31<sup>st</sup> March, 2020)

	Station	Continuous Monitoring Station	Near Tube Well No.14	Near LPG Bottling plant	Rural Health Centre	Bartala Rail Gate	Near TW No.7 in Township
1	SO <sub>2</sub> (Std. 50/80 μg/m	<sup>3</sup> )					
	Min	0.08	5.80	6.80	8.20	7.20	5.50
	Average	5.1	7.85	8.17	10.48	9.27	6.77
	Max	35.6	8.80	9.50	11.80	10.80	7.80
	No. of observation	Continuous	55	55	55	55	55
2	NO <sub>2</sub> (Std. 40/80 μg/m	1 <sup>3</sup> )					
	Min	6.0	10.80	11.2	11.80	11.20	9.00
	Average	6.3	13.07	13.5	14.26	13.63	10.62
	Max	8.1	14.80	14.8	16.50	15.80	12.20
	No. of observation	Continuous	55	55	55	55	55
3	PM-10 (Std. 60/100 μ	g/m³)					
	Min	0.49	60.0	62.0	65.00	62.00	52.00
	Average	21.4	75.7	76.7	83.95	78.58	68.85
	Max	76.6	84.0	84.0	94.00	86.00	76.00
	No. of observation	Continuous	55	55	55	55	55
4	PM-2.5 (Std. 40/60 μς	g/m³)					
	Min	1.4	26.0	24.0	26.00	28.00	24.00
	Average	3.6	37.4	37.7	42.09	39.38	33.55
	Max	15.6	44.0	44.0	48.00	45.00	40.00
	No. of observation	Continuous	55	55	55	55	55
5	Ammonia (Std. 100/4	l00 μg/m³)					
	Min	4.6	8.8	9.2	9.50	8.20	6.20
	Average	7.2	11.2	11.4	11.87	10.75	8.03
	Max	7.5	12.8	12.8	14.20	12.80	10.20
	No. of observation	Continuous	55	55	55	55	55
6	Pb (Std. 0.5/1.0 μg/m	1 <sup>3</sup> )					
	Min		BDL	BDL	BDL	BDL	BDL
	Average		BDL	BDL	BDL	BDL	BDL
	Мах		BDL	BDL	BDL	BDL	BDL
	No. of observation		55	55	55	55	55

	Station	Continuous Monitoring Station	Near Tube Well No.14	Near LPG Bottling plant	Rural Health Centre	Bartala Rail Gate	Near TW No.7 in Township
7	Arsenic (As) (Std. 6	ng/m3)					
	Min		BDL	BDL	BDL	BDL	BDL
	Average		BDL	BDL	BDL	BDL	BDL
	Max		BDL	BDL	BDL	BDL	BDL
	No. of observation		55	55	55	55	55
8	Ni (Std. 20 ng/m3)						
	Min		1.20	2.00	2.20	1.60	1.50
	Average		2.53	2.81	3.57	2.89	1.81
	Max		3.50	3.50	4.50	3.80	2.20
	No. of observation		55	55	55	55	55
9	CO (Std. 2/4 mg/m3						
	Min	0.01	0.18	0.16	0.22	0.15	BDL
	Average	0.05	0.21	0.22	0.37	0.29	BDL
	Max	0.15	0.26	0.28	0.48	0.38	BDL
	No. of observation	Continuous	55	55	55	55	55
10	Ozone (Std.100/180 )	ug/m³ for 8 hrs/	1 hr)				
	Min	27.9	16.0	16.0	16.00	16.00	15.00
	Average	38.6	19.1	19.4	20.08	19.53	18.45
	Max	59.3	24.0	26.0	24.22	24.00	24.00
	No. of observation	Continuous	55	55	55	55	55
11	Benzene (Std. 5 µg/ı	m³)					
	Min	0.24	BDL	BDL	BDL	BDL	BDL
	Average	0.27	BDL	BDL	BDL	BDL	BDL
	Max	0.30	BDL	BDL	BDL	BDL	BDL
	No. of observation	Continuous	55	55	55	55	55
12	Benzo (a) Pyrene (St	d. 1 ng/m³)					
	Min		BDL	BDL	BDL	BDL	BDL
	Average		BDL	BDL	BDL	BDL	BDL
	Max		BDL	BDL	BDL	BDL	BDL
	No. of observation		55	55	55	55	55

				Ave	erage of	Six Sta	itions		_			
Paramete r	SO <sub>2</sub>	NO <sub>2</sub>	PM- 10	PM- 2.5	NH <sub>3</sub>	Pb	As	Ni	Benzo (a) Pyrene	со	C <sub>6</sub> H <sub>6</sub>	O <sub>3</sub>
Unit	nit µg/m³ ng/m³					mg/ m³	μg	/m³				
NAAQ Std. 2009	50/ 80	40/ 80	60/ 100	40/ 60	100/ 400	0.5/ 1.0	Max 6	Max 20	Max 1	2/4	Max 5	100/ 180
Min	0.08	6.00	0.49	1.40	4.64	BDL	BDL	1.20	BDL	0.01	0.24	15.00
Average	7.95	11.67	67.52	32.28	10.07	BDL	BDL	2.72	BDL	0.23	0.27	22.53
Max	35.59	16.50	94.00	48.00	14.20	BDL	BDL	4.50	BDL	0.48	0.30	59.33

## **APPENDIX-A2**

## Effluent Discharged (Figure in M³/Hr): (1st October, 2019 to 31st March, 2020)

Α	Industrial Effluent M³/Hr	178.48
В	Domestic Effluent from BGR Township M³/Hr	40.35
С	Total Effluent Treated (A + B) M³/Hr	218.83
D	Treated Effluent Reused M³/Hr	196.6
E	Effluent Discharged M³/Hr	1.95
F	M <sup>3</sup> of Effluent discharged for 1000 tons of Crude processed	8.22

#### 1. Treated Effluent Quality

(1<sup>st</sup> October, 2019 to 31<sup>st</sup> March, 2020)

SI. No	Parameter	Std,2008	Min	Avg.	Max
1	p <sup>H</sup> value	6.0 - 8.5	6.5	7.2	8.5
2	Oil and Grease, mg/l	5.0	1.0	3.2	5.0
3	Bio-Chemical Oxygen Demand (3 Day at 27°C), mg/l	15.0	1.0	6.4	15.0
4	Chemical Oxygen Demand (COD), mg/l	125.0	10.0	63.5	125.0
5	Suspended solids, mg/l	20.0	4.0	12.7	20.0
6	Phenolic compounds (as C6H5OH), mg/l	0.35	0.03	0.17	0.34
7	Sulphide (as S), mg/l	0.50	0.03	0.22	0.50
8	CN mg/l	0.20	BDL	BDL	BDL
9	Ammonia as N, mg/l	15.0	0.74	0.94	1.28
10	TKN, mg/l	40.0	2.50	3.40	4.50
11	P, mg/l	3.0	0.24	0.26	0.26
12	Cr (Hexavalent), mg/l	0.10	-	BDL	-
13	Cr (Total), mg/l	2.0	-	BDL	-
14	Pb, mg/l	0.10	0.04	0.045	0.050
15	Hg, mg/l	0.01	-	BDL	-
16	Zn, mg/l	5.0	0.22	0.29	0.35
17	Ni, mg/l	1.0	0.15	0.17	0.18
18	Cu, mg/l	1.0	0.06	0.10	0.14
19	V, mg/l	0.20	-	BDL	-
20	Benzene, mg/l	0.10	-	BDL	-
21	Benzo (a) pyrene, mg/l	0.20	-	BDL	-

#### **EFFLUENT QUALITY**

## 2. Final Outlet (From the Complex) Effluent Quality

(1<sup>st</sup> October, 2019 to 31<sup>st</sup> March, 2020)

SI. No.	Parameter	Std 2008	Min	Avg.	Max
1	p <sup>H</sup> value	6.0 - 8.5	6.50	7.38	8.50
2	Oil and Grease, mg/l	5.0	1.00	2.74	5.00
3	Bio-Chemical Oxygen Demand (3 Days at 27° C), mg/l	15.0	1.20	5.1	14.40
4	Chemical Oxygen Demand (COD), mg/l	125.0	20.00	46.3	90.00
5	Suspended Solids, mg/l	20.0	4.000	11.2	18.00
6	Phenolic compounds (as C <sub>6</sub> H <sub>5</sub> OH), mg/l	0.35	0.030	0.116	0.31
7	Sulphide (as S), mg/l	0.50	0.040	0.164	0.35
8	CN, mg/l	0.20	BDL	BDL	BDL
9	Ammonia as N , mg/l	15.0	0.76	1.48	3.50
10	TKN, mg/l	40.0	2.80	4.30	6.80
11	P, mg/l	3.0	0.22	0.26	0.32
12	Cr (Hexavalent), mg/l	0.10	-	BDL	-
13	Cr (Total), mg/l	2.0	-	BDL	-
14	Pb, mg/l	0.10	0.05	0.050	0.05
15	Hg, mg/l	0.01	-	BDL	-
16	Zn, mg/l	5.0	0.25	0.342	0.45
17	Ni, mg/l	1.0	-	BDL	-
18	Cu, mg/l	1.0	0.06	0.114	0.2
19	V, mg/l	0.20	-	BDL	-
20	Benzene, mg/l	0.10	-	BDL	-
21	Benzo (a) pyrene, mg/l	0.20	-	BDL	-

#### **APPENDIX - A3**

## Tree Plantation (1<sup>st</sup> October, 2019 to 31<sup>st</sup> March, 2020)

The entire area inside BGR covered with greenery through massive plantation activities. Through massive plantation work and by giving protection to natural forest growth in side BGR premises, the entire area has become green. The entire plant area where processing plant facilities do not exist has a green cover. This helps in reduction of noise and air pollution level in one hand while on the other hand provides protection to ecological features of the area. The refinery has an excellent quality environment around its complex. Natural greenery can be seen all around the complex and in all seasons of the year.

Tree Census was done by Divisional Forest Office, Chirang. As per census, 84545 numbers of plants which include trees including shrubs, ocular estimated 33000 numbers bamboos in 1150 no. bamboo culms and also trees planted by BGR during 2003 to 2012.

During, Financial year 2019-20 BGR has planted 14340 nos. of tree saplings

#### **Tree Plantation 2017-18**



COMPLEX OLD DEBRIS YARD DEVELOPED INTO GREEN BELT. Planted in July'17, GROWTH as on Dec'2020



IOCL, BGR TOWNSHIP PLANTATION. Planted on April'17 Growth as on 04.10.2019

#### **Tree Plantation 2018-19**



BGR TOWNSHIP PLANTATION, Planted Van mahotsav 2018, Growth as on April,2020

#### **Tree Plantation 2019-20**



North Bongaigaon High School, 5250 Sapling Planted by Miyawaki Method in the month of September, 2019

#### **APPENDIX - A 4**

#### **Additional Information**

(1<sup>st</sup> October, 2019 to 31<sup>st</sup> March, 2020)

Effluent reused during the period was around **99.11%** of the total effluent treated which includes plant effluent as well as BGR Township sewer.

Under the Leak Detection and Repair programme (LDAR), BGR is conducting quarterly Fugitive Emission Survey. During the period from 1<sup>st</sup> October, 2019 to 31<sup>st</sup> March, 2020, 18194 potential leaky points checked and 148 Leaky points detected and rectified. By following LDAR programme in true spirit, the company could not only avoid potential loss of 152.7 MTA (approx.) of light Hydrocarbon to the atmosphere through fugitive sources but also able to keep healthy work environment in the plants.

To ensure work area quality and health of equipments, quarterly noise survey was conducted covering all the operating plants, control rooms and ambient surrounding the BGR. During 1<sup>st</sup> October, 2019 to 31<sup>st</sup> March, 2020, Noise Survey for the two quarters of 2019-20 has been completed and no abnormality was reported.

As a measure of Hazardous Waste Management, A third party has been engaged for processing tank bottom sludge through mechanized treatment. Another third party is engaged for processing of the oily sludge & recovery of oil from the oily sludge stored in the concrete lagoon. Melting pit facility is available for recovering oil from oily sludge.

One old slurry thickener from Petrochemical section was converted to confined space bio-remediation reactor to treat oily sludge with help from IOCL-R&D. The process of bio-remediation started from July 2017 and at present per batch approximately 35 m3 of oily sludge is being processed. From 1<sup>st</sup> October, 2019 to 31<sup>st</sup> March, 2020, 165 MT of oily sludge has been processed in the Bio-reactor.





**Bio-remediation facility of BGR** 

Further two more Rain Water Harvesting (Ground Water Recharging) schemes in BS-VI project have been implemented during 2019-20.

## **APPENDIX -A5**

Quarterly Fugitive emission Data (1<sup>st</sup> October, 2019 to 31<sup>st</sup> March, 2020)



FUG EMISSION DATA 3RD QTR 19-20.docx



FUG EMISSION DATA 4RD QTR 19-20.docx

## APPENDIX-A6 (a)



Haz Waste Return FORM-4 (2019-20).do

## Annexure -A6 (b)

## Authorization from PCBA for Hazardous Waste (Management and Transboundary Movement) Rules 2016



## **APPENDIX-A7**

Detail of Waste water treatment and disposal system.



ETP Description.pdf

## **ANNEXURE-A8**

# Quarterly Noise Survey Data (1st October, 2019 to 31st March, 2020)

**HSE (ENVIRONMENT) DEPARTMENT** 



**NOISE SURVEY DATA** 3RD QTR 19-20.docx



**NOISE SURVEY DATA** 4TH QTR 19-20 .docx

## **ANNEXURE-A9**

## **Rain Water Harvesting Data**

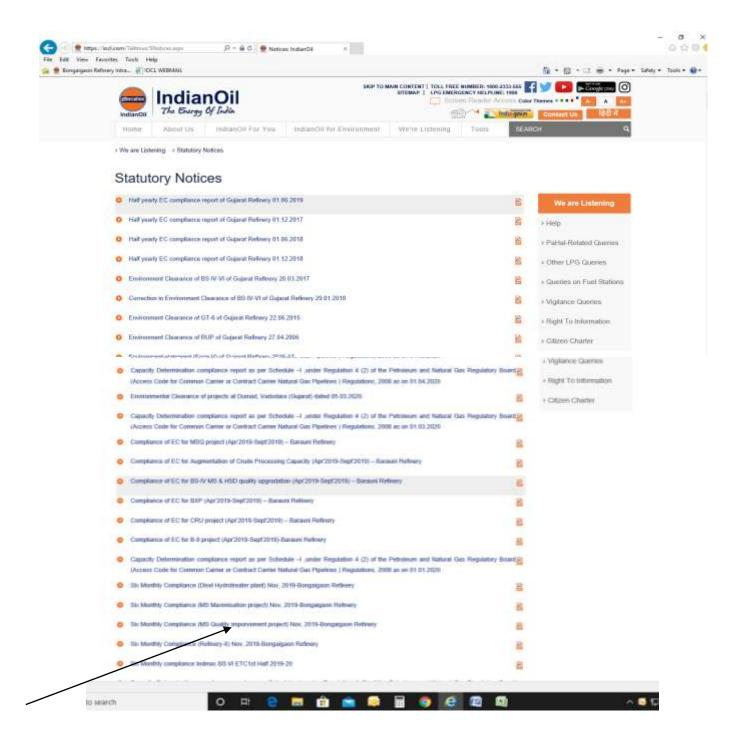
#### **BGR: Rain Water Harvesting till Mar 2019**

SI.No.	RWH systems	Area In m <sup>2</sup>	Recharging, m <sup>3</sup> /Yr	Total Recharging, m <sup>3</sup> /Yr	Status	
1	Rainwater Harvesting at Mandir Complex Pond	7125	20748			
2	Manjeera Guest House	677	1848		- 1	
3	Deoshri Guest House	581	1586	99239.14	In operation	
4	Rainwater Harvesting at Parivesh Udyan Pond	5775	16817		1	
5	Rainwater Harvesting at Eco-Park Pond	20000	58240			
6	Mandir Complex	833	2274		30	
7	Manas Guest House	639	1744		In operation	
8	BGR HS School, BGR Township	1361	3716	1		
9	DPS Block-I	704	1922			
10	DPS Block-II	1810	4941			
11	BGR Canteen, CISF Office & Scooter Shed	3134	8556	8556	In operation	
12	Champa Club (Officers Club)	1100	3003	10046	In operation	
13	Refinery Club cum Community Centre	2580	7043		in oponion	
14	Employee Union Conference Hall Building	275	751	3003	In operation	
15	CISF Quarter Guards Building	825	2252			
16	CISF Conference Hall & Barack	1050	2867	4641	In operation	
17	BGR Community Centre	650	1775			
18	Foot Ball Stadium gallery	988	18 2697	2697	In operation	
19	Vollyball Stadium Gallery	300	2007	2001	ni sporonori	
	TOTAL	50,107	142780	1,42,780		




## ANNEXURE-A10 Screen Shot of IOCL Website upload of report

## Link: https://iocl.com/Talktous/SNotices.aspx



### **APPENDIX-A11**

#### **HSE Organogram of IOCL-BGR**



#### **ANNEXURE-A12**

## Gazette Notification of BGR Quality Control laboratory (QC Lab) Approval under Environment (Protection) Act 1986



केन्द्रीय प्रदूषण नियंत्रण बोर्ड CENTRAL POLLUTION CONTROL BOARD प्रयोगिण, वन एवं जलवाच् परिवर्तन मंत्रालय भारत सरकार MINISTRY OF ENVIRONMENT, FOREST, & CLIMATE CHANCE COVI. OF INDIA

C-11012/90/1998-Tech/ 13209

November 29,2018

Speed Post

To
Sh H.K.Sarma
Quality Control Manager
Quality Control Laboratory
Indian Oil Corporation Limited
Bangaigaon
P.O. Dhaligaon-783385
Dist. Chirang Assam

Sub: Notification of Government Analysts of Quality Control Laboratory of Indian Oil Corporation Limited Bangaigaon P.O. Dhaligaon-783385Dist. Chirang Assam, in Govt. of India Gazette-reg.

Ref. Your letter no.: Dated 23.04.2018

Our letter no.: C-11012/90/1998 Tech/3256 (Jateo 20.07.2016)

Sir.

Apropos above, it is to inform that the proposal of substitution of superannuated/fransferred Government Analysts of Quality Control Laboratory of Indian Oil Corporation Limited Bangaigaen P.O. Dhaligaon-783385 Dist. Chirang Assam was approved in the 181<sup>st</sup> Board Meeting held on June 19, 2018—and afterward notified in the Covt. of India Gazette No. 439 Dated November 20, 2018 vide notification number Legal 42(3)/87 dated October 3, 2018. The copy of Gazette Notification is enclosed herewith for your reference and record please.

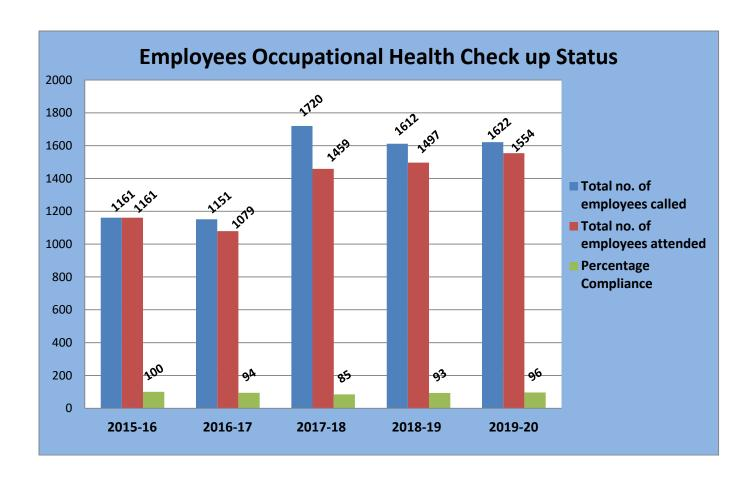
Yours Faithfully

(R.K. Jakhmola)

Scientist-E & Divisional Head Instrumentation Laboratory

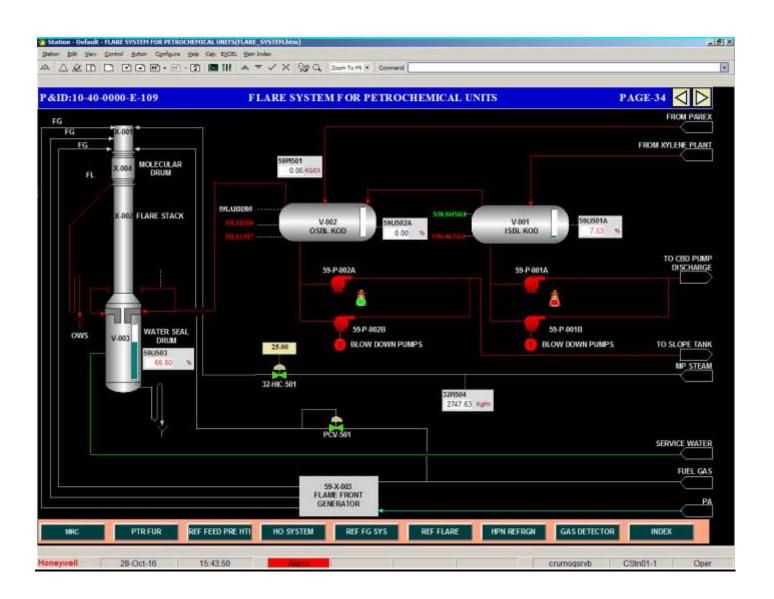
## **Appendix-A13**

## **Employees Occupational Heath Check up Status**



## **Appendix-A14**

Flare system.



#### **THANKS**